
Model 14

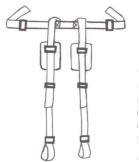
The Model 14 was designed to offer additional postural support to the wheelchair user. Available in child and adult sizes. This model has the advantage of being sold in separate components. Depending upon the individual requirements Model 14 can start from a simple lap belt and be transformed into a full harness by adding shoulder straps and/or a groin strap as and when required. Consequently the shoulder straps are unfixed to the lap belt and detachable unlike the B78 harness below.

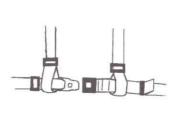


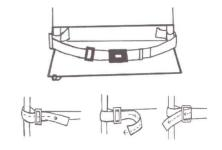












The Shoulder Straps 'slide-fix' to the tubular handles of the wheelchair & loops on to each side of buckle

On a manual wheelchair the lap belt loops over the tipping levers

On a Power Chair the lap belt 'slide-fixes' to the tubular framework.

Waistbelt available in either 'Loop-on' for manual Wheelchairs or 'Slide-fix' for Power Chairs.

Choice of buckles available.













Sea Sure Lever Buckle

Side Squeeze Buckle

Press Button Vehicle Buckle

Steel Safety Buckle

Model B78

(An upgraded version of Model 14)

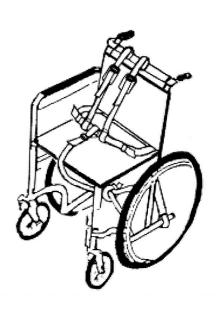
Full supportive body harness complete with understrap which fixes to chassis cross-section.

The shoulder straps are sewn into fixed, position on lap belt for extra stability.

Adjusts at each side of lap belt buckle for ease of use.

Fitted with Vehicle Buckle as standard. One size only.

> Two types available: 'Loop-on' for manual Wheelchairs 'Slide-fix' for Power Chairs.



Model 14 & B78 Fitting Instructions

Shoulder strap adjusters.

To loosen or tighten the straps.

The shoulder straps 'slide-fix' onto the push handles & then pass down to loop onto the lap belt at either side of the central buckle.

To lengthen straps:

Pull the adjuster upwards to release the webbing.

To shorten straps:

Pull the tail-end of the strap through the adjusters.

The groin strap loops over the central lap belt buckle.

Adjust the length by pulling the tail-end of the strap through the black plastic adjuster buckle.

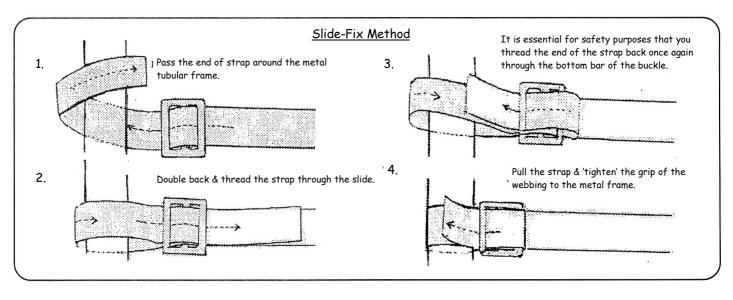
The black plastic 3-bar 'Sliplok' slides hold the straps more securely into position.



Lap belt loops onto the 'tipping levers' of manual chairs.

For **power chair** belt see 'slide-fix' method below.

The groin strap is fixed around the cross-section of the framework underneath the wheelchair seat by using the 'slide-fix' method. (See instructions below).



Sea Sure Lever (19.60) 50mm Buckle B/L 560 Lbs / 200 Kg



Press lever/thumb-catch to release

Sliplock slide added to prevent slippage

Duraflex Side Squeeze Buckle B/L 220 - 208 Lbs

25mm, 40mm & 50mm (Not suitable for overweight patients)

Adult Vehicle 50mm Press Button Buckle B/L 6000 Lbs.

